Tracing Practice









Table of Contents

Tracing Practice for Preschool

Tracing Horizontal Lines Tracing Vertical Lines #1 Tracing Vertical Lines #2 Tracing Diagonal Lines #1 Tracing Diagonal Lines #2 Tracing Diagonal Lines #3 Tracing Diagonal Lines #4 Tracing Shapes: Rectangles Tracing Curved Lines #1 Tracing Diagonal Lines #5 Tracing Curved Lines #2 Tracing Curved Lines #3 Tracing Shapes: Diamonds Tracing Diagonal Lines #6 Tracing Shapes: Playing Cards Tracing Curved Lines #6 Tracing Shapes: Squares

Certificate of Completion




Tracing Horizontal Lines




Fine Motor Skills Development

Practice drawing horizontal lines by tracing on the dotted lines to match the things that go together.






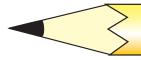
Trace the vertical dotted lines in the picture. Then color the picture.





Practice drawing vertical lines by tracing on the dotted lines in the picture from top to bottom.

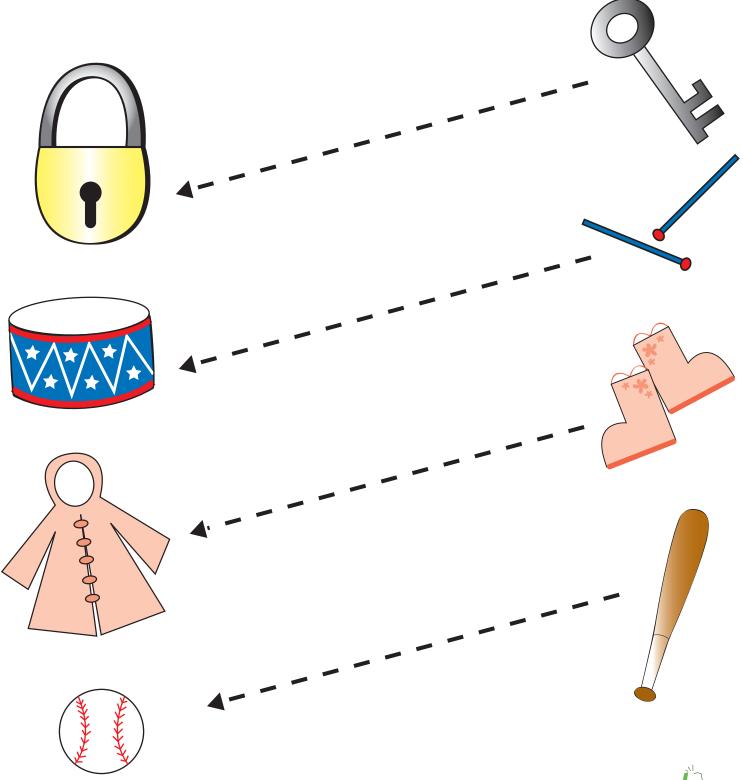


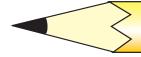




Fine Motor Skills Development

Practice drawing diagonal lines by tracing on the dotted lines from top to bottom to match the things that go together.




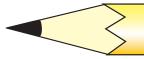


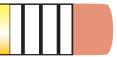


Fine Motor Skills Development

Trace the diagonal dotted lines in the picture. Then color the picture.




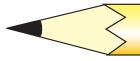




Fine Motor Skills Development

Trace the diagonal dotted lines in the picture. Then color the picture.








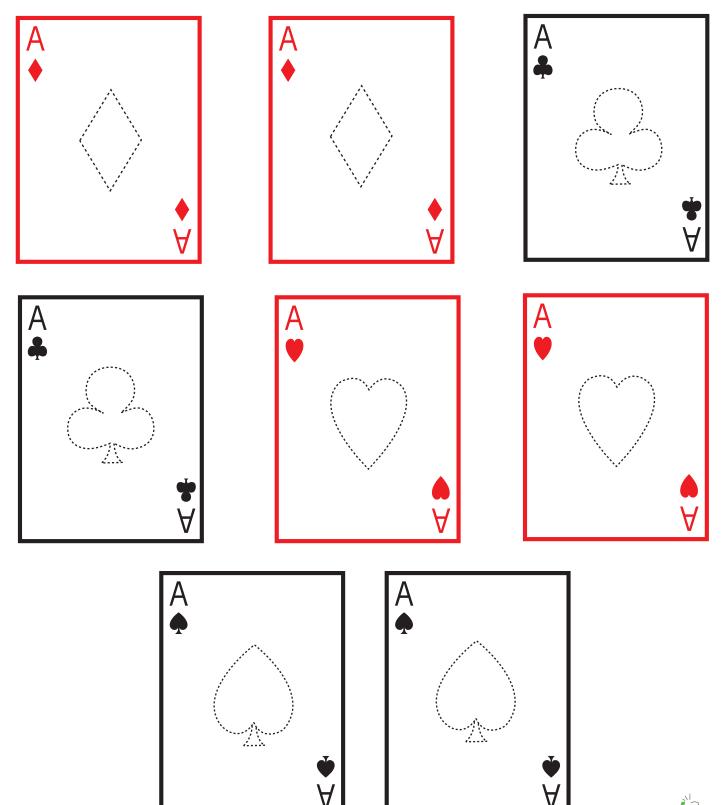
Fine Motor Skills Development

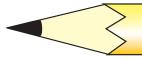
Practice drawing diagonal lines by tracing on the dotted lines from bottom to top to match these opposites.





Trace the shapes and color them. Then cut out the cards with the help of a parent. Shuffle them and turn them upside down on a table to play a memory game.



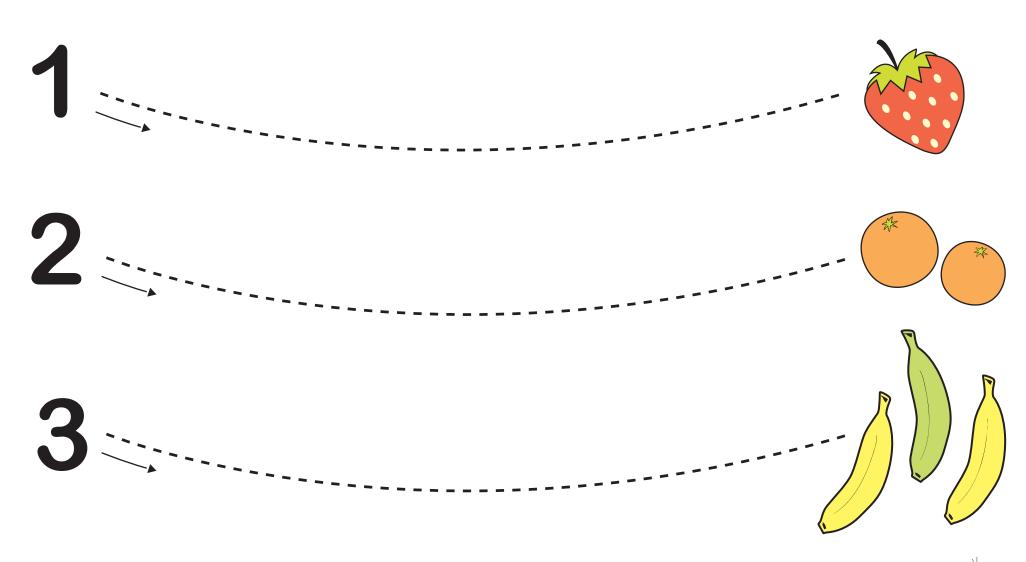


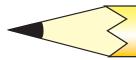
Tracing Curved Lines



Fine Motor Skills Development

Practice drawing curved lines by tracing on the dotted lines to match the number to the fruits.








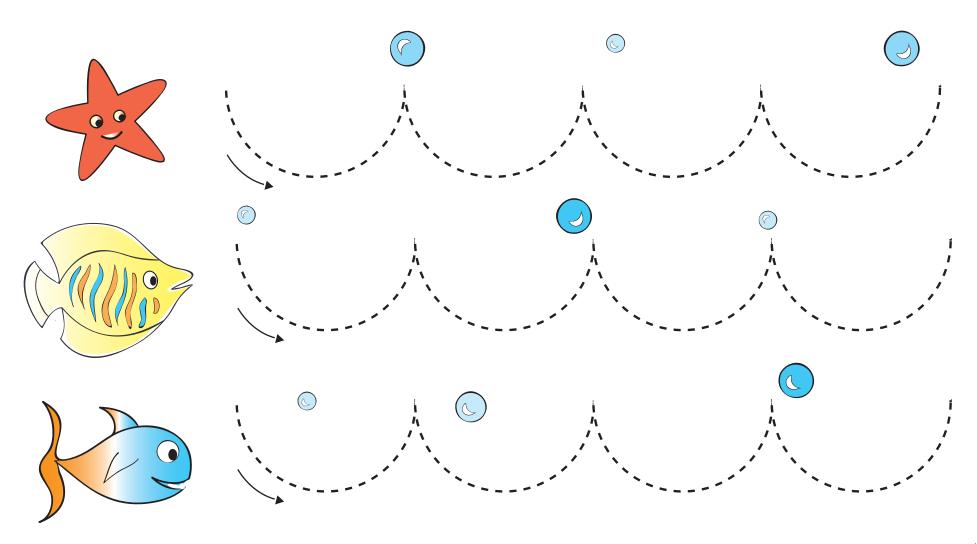
Fine Motor Skills Development

Trace the diagonal dotted lines in the picture. Then color the picture.






Practice drawing curved lines by tracing on the dotted lines to guide the fish through water.





Practice drawing curved lines by tracing on the dotted lines to help the butterfly go from left to right.

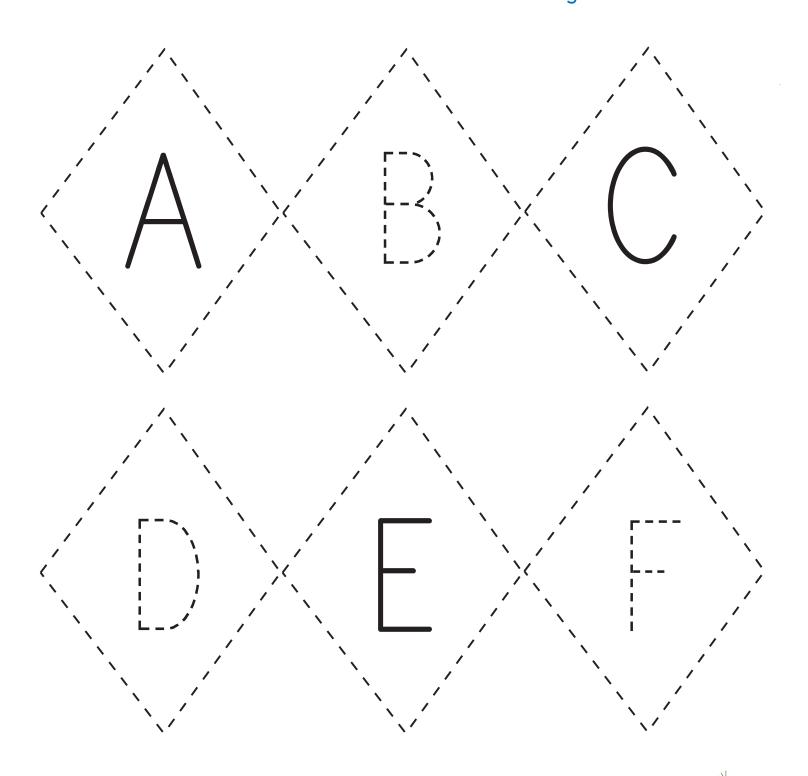


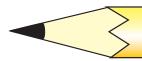
Tracing Shapes



Fine Motor Skills Development

Practice drawing diamonds by tracing on the dotted lines. Then trace on the dotted letters to fill in the missing letters.

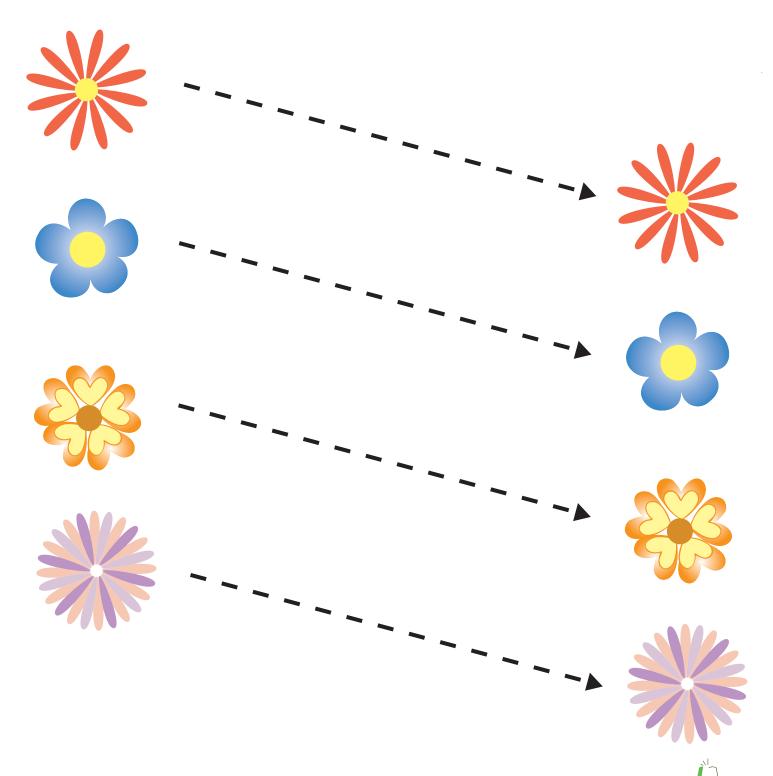


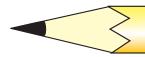




Fine Motor Skills Development

Practice drawing diagonal lines by tracing on the dotted lines from top to bottom to match the same flowers.



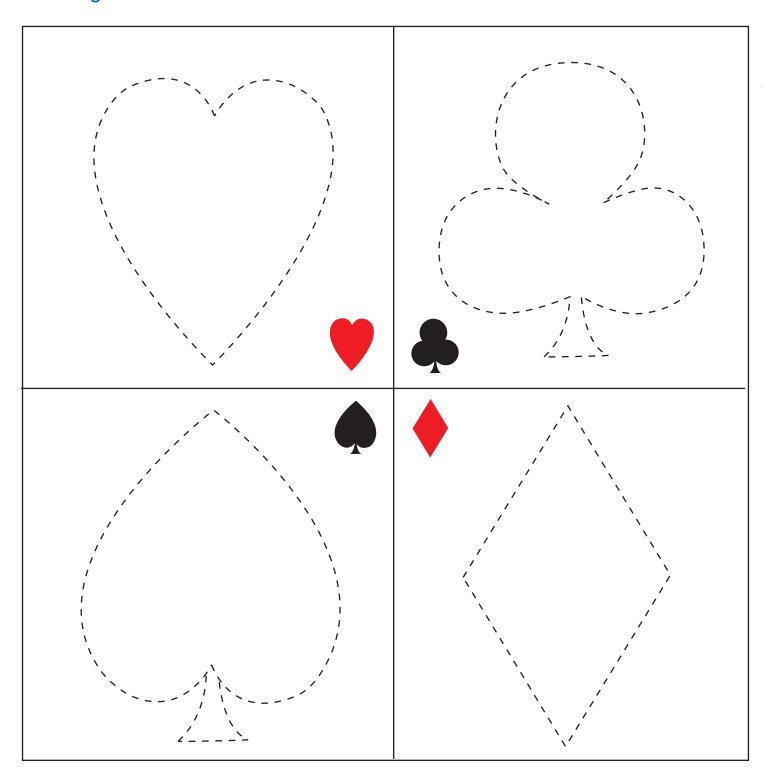


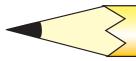
Tracing Shapes



Fine Motor Skills Development

Practice drawing the shapes we find on a set of playing cards by tracing on the dotted lines. Then color them.






Tracing Curved Lines



Fine Motor Skills Development

Trace the dotted lines in the picture. Then color the picture.



Tracing Shapes



Fine Motor Skills Development

Practice drawing squares by tracing on the dotted lines. Then draw a line to match the squares with the same design.

