# Word Building



















### **Table of Contents**

#### **Word Building**

**ABC Letter Cards** 

Build a Word! #1

Building Words #1

Rhyming Words #1

Construction Dot to Dot

Build a Word! #2

Building Words #2

Rhyming Words #2

Construction Word Search

Build a Word! #3

Scavenger Hunt

Word Ladders #1

Word Ladders #2


Word Ladders #3

Building Words #3

Rhyming Words #3

Spell the Word: Challenge #1 Spell the Word: Challenge #2

Certificate of Completion



The first step in learning to read is building *phonological* awareness. That means learning what sound each letter of the alphabet makes. Use these printable alphabet cards to practice saying letter sounds out loud. Have your child say each sound aloud as you cut them out. We recommend printing both pages of letter cards on thicker paper to make a longer-lasting set.


Page 2 of the letter cards includes the most commonly used blends and digraphs. Use them in the word building worksheets found on Education.com, or practice creating sight words of your own at home.

#### **Long Sounds**

It is important to make sure your child understands how to say letters with long sounds. F, L, M, N, R, S, V and Z all have long sounds. The same goes for many of the digraphs (ch, sh, th). When they are shortened, they tend to have an "uh" sound attached to the end. This is incorrect pronunciation. For example, an "F" should be pronounced "fffff", not "fuh".

### × Letter Cards ×

Cut out the letter cards below on the dotted line. We recommend printing these on thicker paper to make a longer-lasting set.



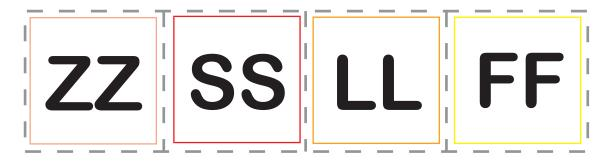
### × Letter Cards ×

Cut out the letter cards below on the dotted line. We recommend printing these on thicker paper to make a longer-lasting set.

#### **Doublets**

A doublet uses two of the same letter to spell one consonant phoneme. A phoneme is the smallest unit of sound in speech.

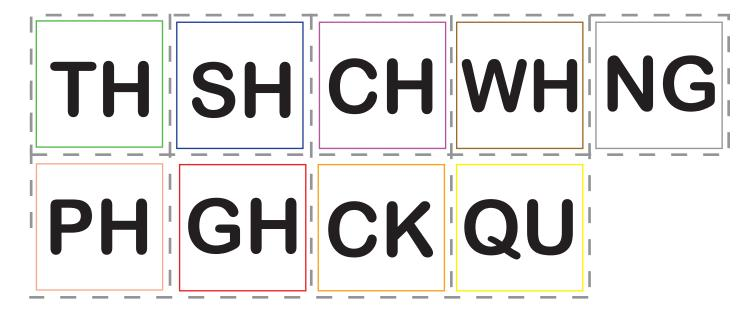
Examples: pizza, class, tall, off



### **Digraphs**

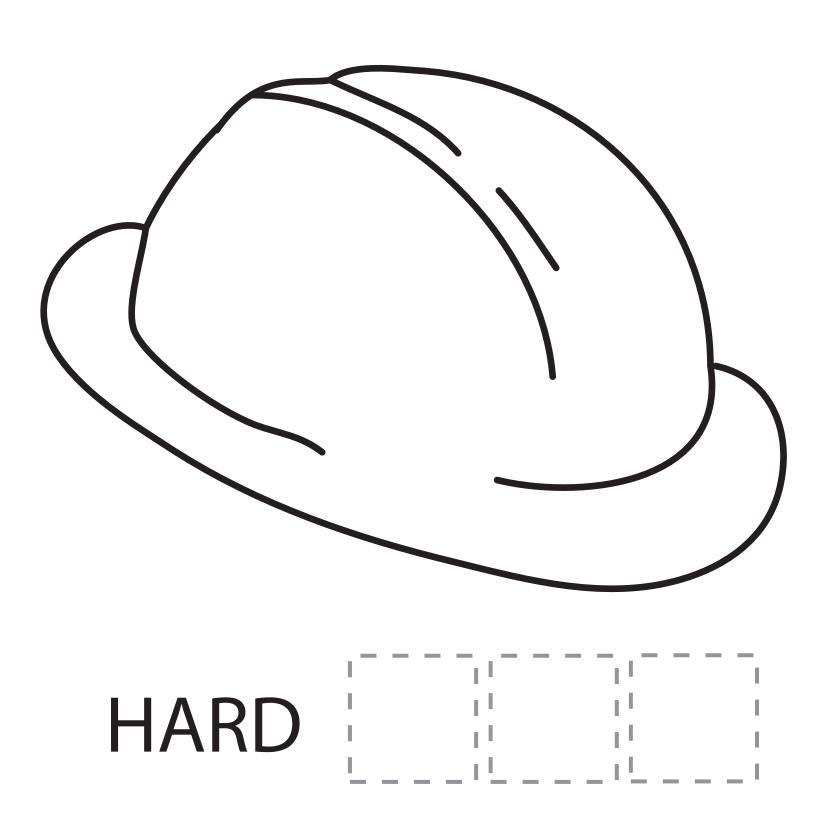
A digraph is a two- (di-) letter combination that stands for one phoneme; neither letter acts alone to represent the sound.

Examples: the, check, sing, quack



### **Build a Word!**

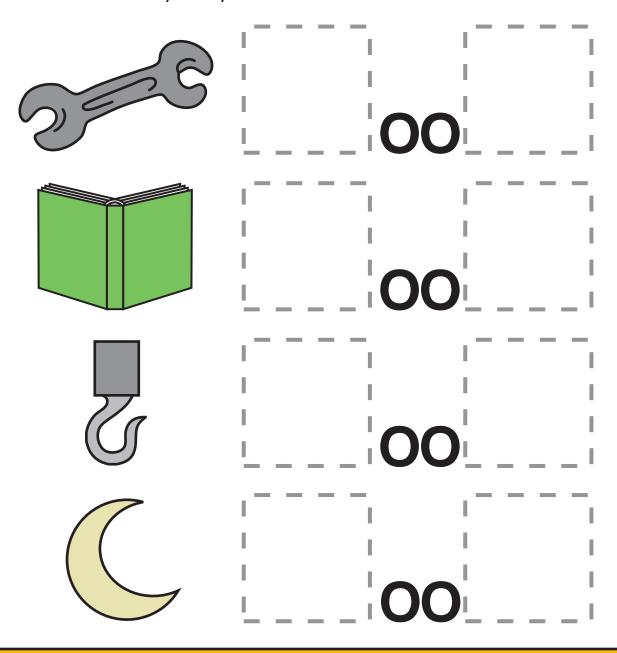
Use your letter cards to complete the word. Then color in the image.



## Building Words <</p>

Some letters have gone missing from this construction site! Can you help put them back in place? Use your letter cards and the letters in the word bank to help you finish each word. Say each word aloud as you go.

**HINT:** the vowel blend "oo" makes many different sounds. Can you say each sound that "oo" makes?



Letter bank: T, L, M, N, B, K, H



0

## Rhyming Words ...


Learning to rhyme words is an important step in building phonemic awareness. How many words can you think of that rhyme with "nail"? Use the picture clues for help, and then use your alphabet cards to come up with some rhyming words of your own!



NAIL



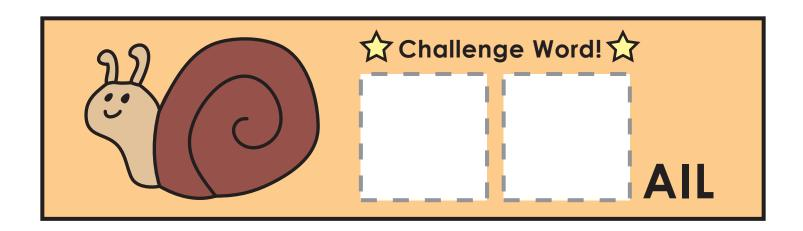




¦ |**AI**L








What other words rhyme with "nail"?

#### **Construction Dot to Dot**



Say the alphabet to connect the dots, then color in the image.




Trace the letters to find out what construction vehicle this is!



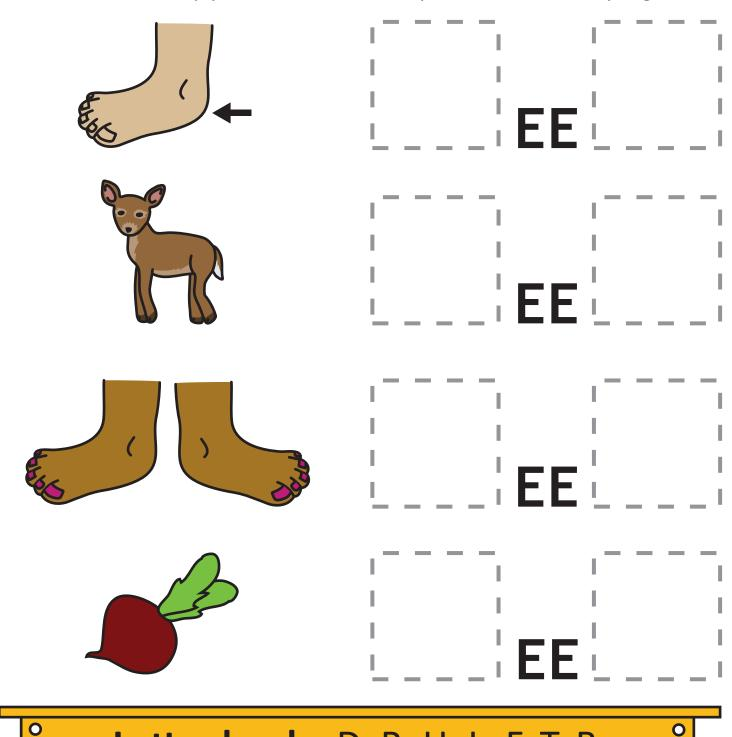
### **Build a Word!**

Use your letter cards to complete the word. Then color in the image.





Some letters have gone missing from this construction site! Can you help put them back in place? Use your letter cards and the letters in the word bank to help you finish each word. Say each word aloud as you go.



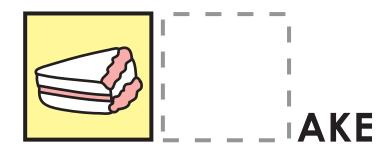
Letter bank: D, R, H, L, F, T, B

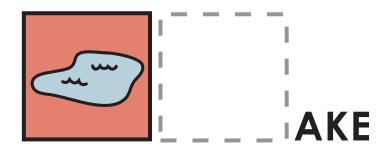
## Rhyming Words ...

Learning to rhyme words is an important step in building phonemic awareness. How many words can you think of that rhyme with "rake"? Use the picture clues for help, and then use your alphabet cards to come up with some rhyming words of your own!




RΔKF









What other words rhyme with "rake"?



### Construction Word Search

Find the hidden words below.

0

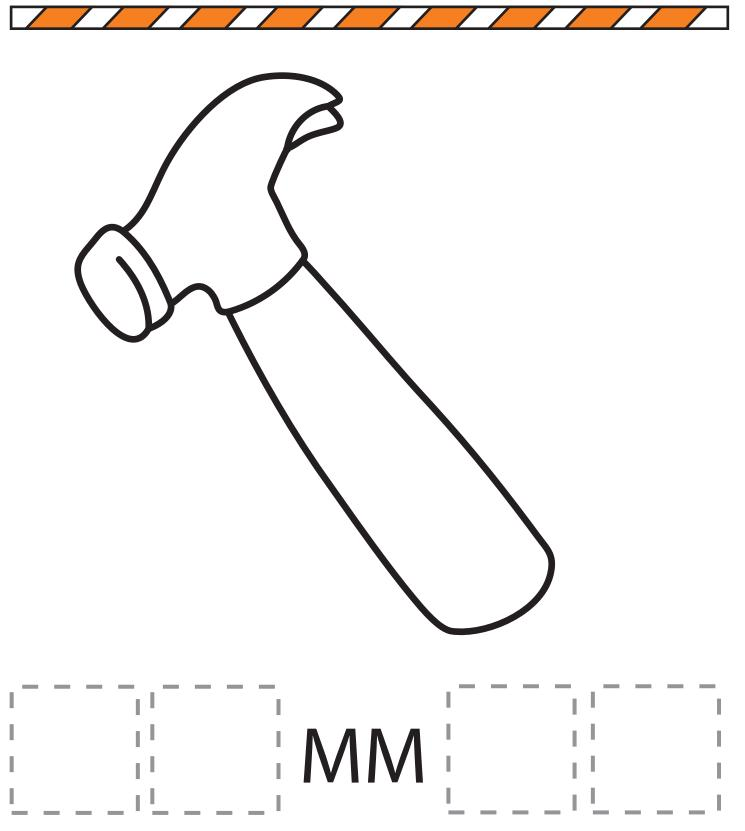
F G D F B
I F R N U
P R I A I
F N I I I

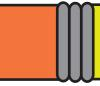
Build Pipe Nail Wall Drill

0


## **Build a Word!**

Use your letter cards to complete the word. Then color in the image.





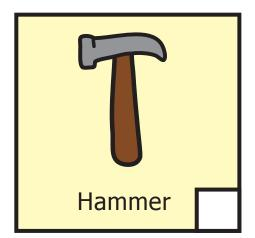
## **Scavenger Hunt**



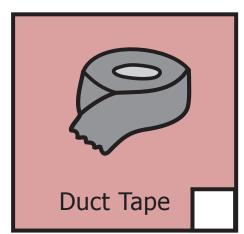
Hunt for the construction tools pictured below. After you find them, mark an X in the box!



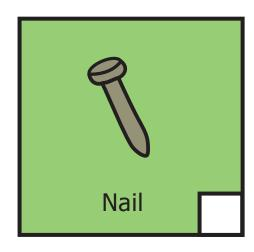


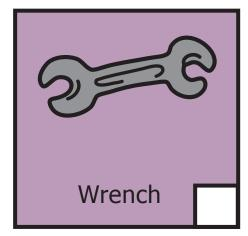


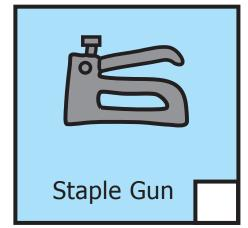














## **Word Ladders**

Use your letter cards to turn a cup into a bat!




### **Word Ladders**

Use your letter cards to turn a dog into a pot!



## **Word Ladders**

Use your letter cards to turn a bug into the sun!




## Building Words <</p>



Some letters have gone missing from this construction site! Can you help put them back in place? Use your letter cards and the letters in the word bank to help you finish each word. Say each word aloud as you go.

**HINT:** the vowel blend "ou" makes many different sounds. Can you say each sound that "ou" makes?



Letter bank: S, P, F, R, L, D




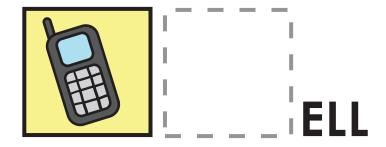
0

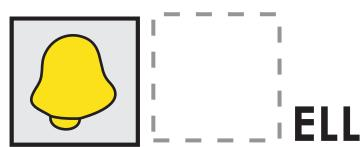
## Rhyming Words ...

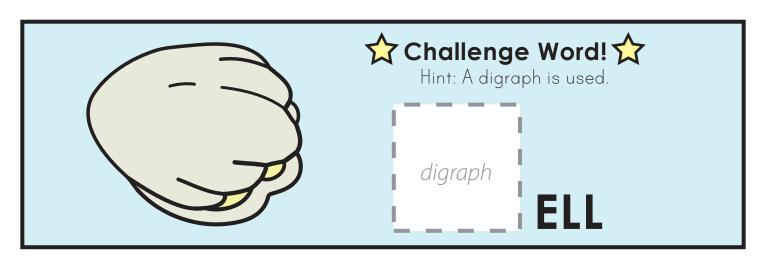
Learning to rhyme words is an important step in building phonemic awareness. How many words can you think of that rhyme with "well"? Use the picture clues for help, and then use your alphabet cards to come up with some rhyming words of your own!













What other words rhyme with "well"?

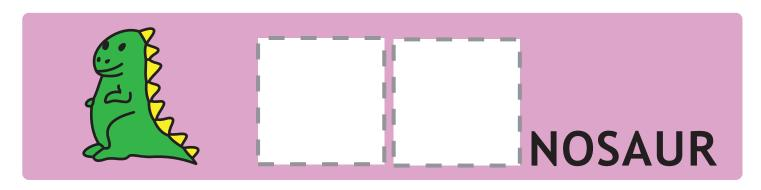
## Spell the Word

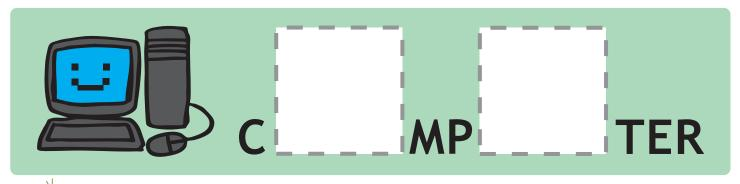


First, say the word out loud.
Then finish the spelling using your letter cards!









## Spell the Word



First, say the word out loud.
Then finish the spelling using your letter cards!

